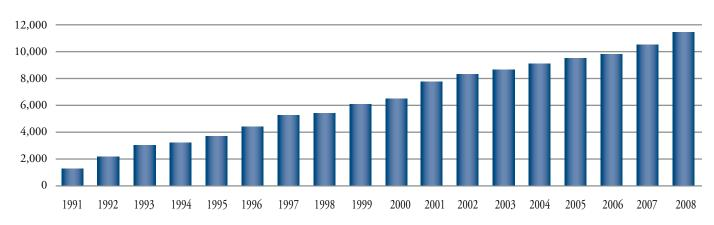
Fall 2008 Fact Sheet

Fall Semester Student Enrollment



Fall 2008 Snap Shot

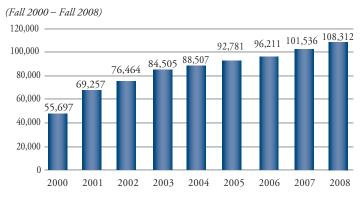
11,116	Credit Students	5,716	Part-time Enrollment
108,312	Credit Hours	5,400	Full-time Enrollment
1,793	A+ Students	6,336	Female Students
2,799	Online Students	4,780	Male Students
4,173	First-Generation College Students	24	Average Age of Full-time Students
3,191	GED Student Enrollment (Summer 2007– Spring 2008)	26	Average Age of Part-time Students
2,553	Students Enrolled in a least one Developmental Course	23	Average Age of all Students
60%	Qualify for Need-based Financial Aid		

The College also serves an additional 14,000+ non-credit students enrolled Fall 2008/Spring 2009

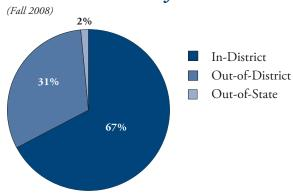
OZARKS TECHNICAL COMMUNITY COLLEGE

Enrollment

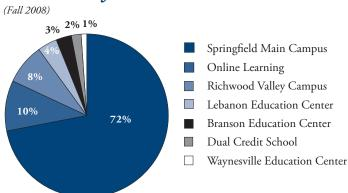
Fall Credit Hour Growth



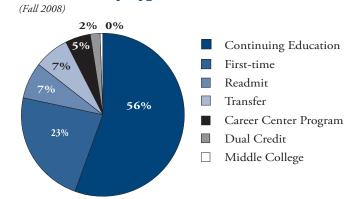
Enrollment Residency



Enrollment by Educational Site

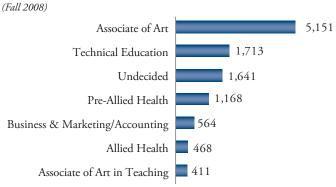


Enrollment by Type



Programs & Workforce Development

Enrollment by Program of Study



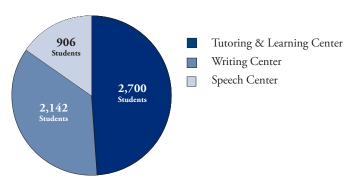
Top 10 Associate of Applied Science Programs

(Based on Fall 2008 Enrollment)

- 564 Business & Marketing/Accounting
- 182 Early Childhood Development
- 165 Culinary Arts
- 160 Graphic Design Technology
- 127 Networking Technology
- 121 Electronic Media Production
- **102** Automotive Technology
- **96** Practical Nursing
- 91 Drafting & Design

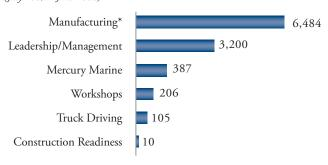
Student Support Programs Usage

(Fall 2007 - Summer 2008)



Workforce Development Enrollment

(July 2007 – June 2008)



^{*}Includes: Welding, Forklift truck training, Lean, Quality, ISO, Computers and OSHA.

College District & Tuition



