
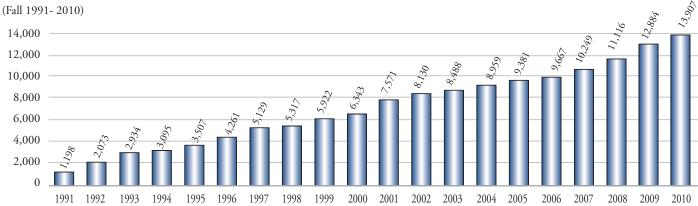
Fall 2010 Fact Sheet



OZARKS TECHNICAL COMMUNITY COLLEGE

Fall 2010 Fact Sheet





Fall 2010 Snap Shot

(Based on Fall 2010 Enrollment)

13,907 Credit Students

138,623 Credit Hours

1,998 A+ Students

4,104 Online Students Enrolled in at Least One Online Class

2,463 First-Generation College Students

3,144 Students Enrolled in the GED Program (Summer 2009 - Spring 2010)

3,799 Students Enrolled in at least one Developmental Course

60% Qualify for Financial Aid

7.121 Full-time Enrollment

6,786 Part-time Enrollment

7,971 Female Students

5,936 Male Students

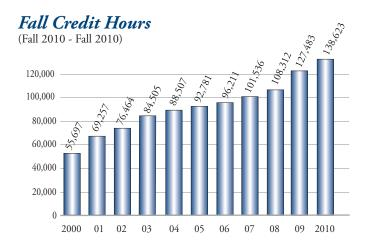
24 Average Age of Full-time Students

27 Average Age of Part-time Students

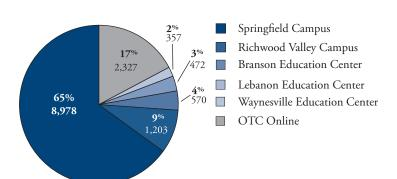
25 Average Age of all Students

The College also serves an additional 11,000 non-credit students enrolled in the Fall 2010/Spring 2011

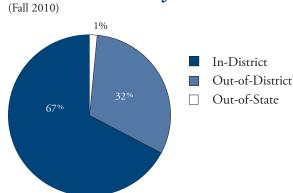
Enrollment



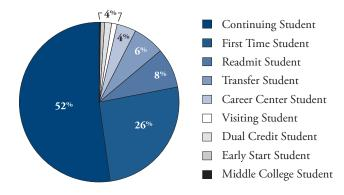
Enrollment by Education Site (Fall 2010)



Enrollment Residency



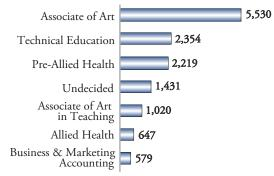
Enrollment by Type (Fall 2010)



Programs & Workforce Development

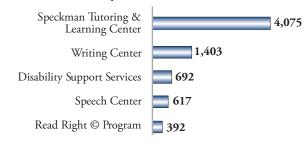
Enrollment by Program of Study

(Fall 2010)



Student Support Programs Usage

(Fall 2009 - Summer 2010 unique students)



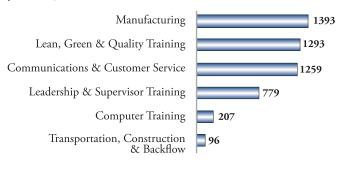
Top 10: A.A.S. Programs

(Based on Fall 2010 Enrollment)

- 403 Business
- 299 Culinary
- Early Childhood
- Computer Information
- Automotive
- 176 Accounting
- Networking
- Graphic Design
- 141 Electronic Media
- **135** HVAC

Workforce Development Enrollment

(July 2009 - June 2010)



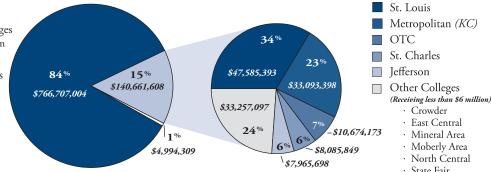
Missouri Higher Education Funding

Comparison of Higher Education Appropriations

(Breakdown of Operation Budget)

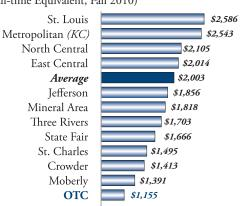


- · University of Missouri System
- · 4-Year University/Colleges
- Missouri Community Colleges
- Linn State Tech



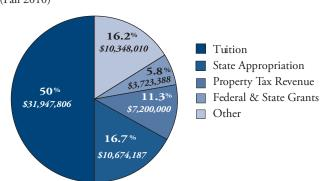
State Appropriations per FTE

(Full-time Equivalent, Fall 2010)



OTC Revenue Sources

(Fall 2010)



· Crowder · East Central

· Mineral Area · Moberly Area

· North Central

· State Fair · Three Rivers

College District & Tuition

